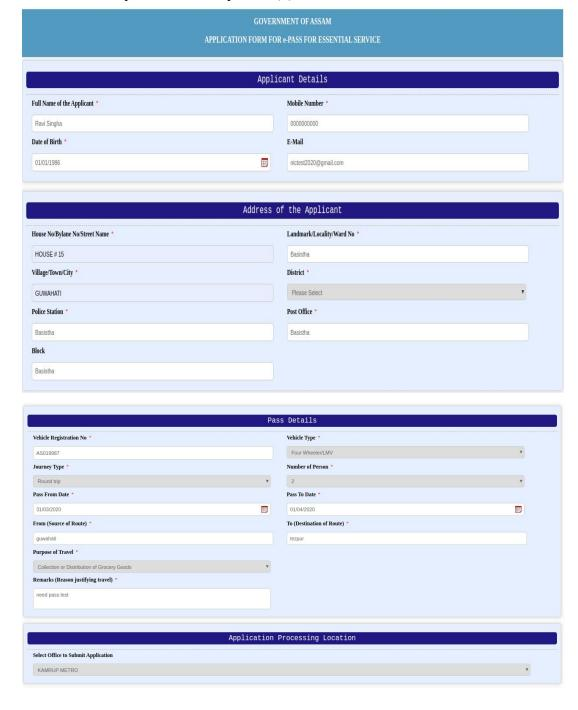
## APPLICATION FORM FOR e-PASS FOR ESSENTIAL SERVICE

## **Instructions:**

1. To avail e-PASS service, please click on the link provided below and apply.

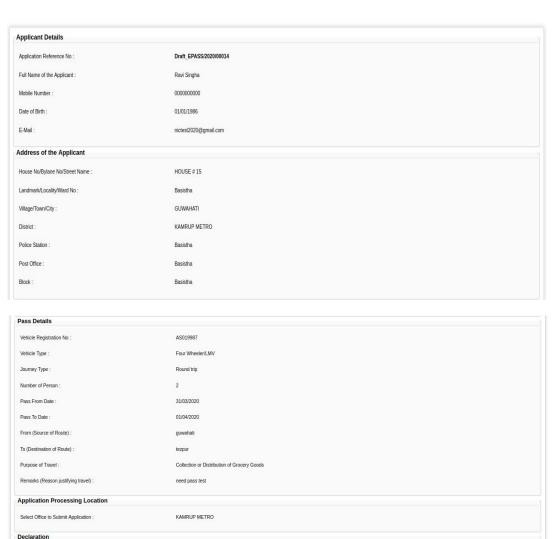
## https://eservices.assam.gov.in/directApply.do?serviceId=1533

- 2. Now the user will be redirected to the application form.
- 3. Please fill all required Mandatory fields(\*) and Click on the Submit button.





4. Click on the "Submit" button for the submission of application form. Now You will see a preview of your application form.

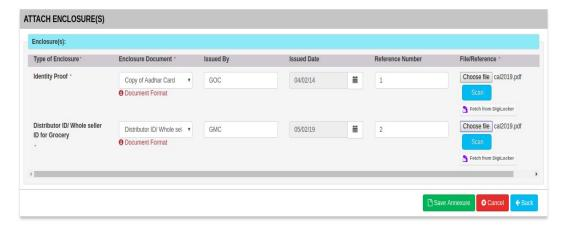


that all the information provided in the form is correct to the best of my knowledge. If any information furnished here is found incorrect or falsely represented, I understand that legal action will be initiated against me.

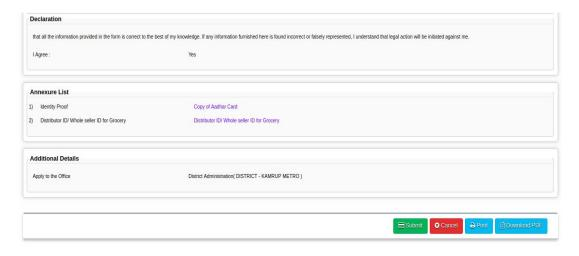
I Agree :



5. Click on the "Attach Annexure" button for the uploaded required document. Now below the window will be shown. Attach your Annexure.



6. After Attaching all the documents click on the "Save Annexure" button for saving your application form with uploaded documents. Now the preview window will be shown with an additional information **Annexure list**.



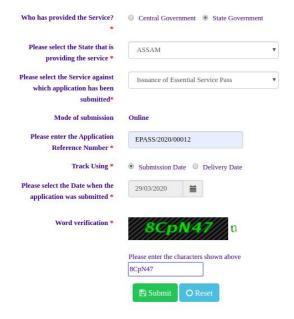
7. Click on the Submit button and you will get a final Acknowledgement slip.



8. You can track your application using below url

https://eservices.assam.gov.in/citizenApplication.html

Please fill the mandatory form (\*) and click submit.



Or, You will also get an SMS & Email notification on your registered mobile number and Email ID.